NOZ2-81TWTW-MPW

8" Quartz LED Downlight with Selectable Lumens & Selectable CCT Source: 15W to 25W LED

1650lm to 2700lm

PRODUCT DESCRIPTION

Ouartz Series series is an architectural and commercial grade LED high lumen downlight. Each luminaire includes two tunable switches; Selectable Lumens allows the end user to determine the wattage input & Selectable CCT changes the color temperature appearance. Reflectors include two tension steel spring clips, which allow the luminaires to install without any frame-in or housing for an easy installation.

FFATURES

- Can-less installation (No frame-in or housing required)
- Easy installation for retrofit, remodel or new construction applications
- Selectable Lumen switch changes output from 1650Im to 2700lm
- Selectable CCT switch changes color temperature from 3000K / 3500K / 4000K
- Field changeable reflector allows for easy customization
- Shatter resistant lens
- 120-277V input and 0-10V dimming
- 5-year limited warranty
- **ENERGY STAR certified** .
- cULus Listed for Wet Locations

SPECIFICATION

Reflector: Aluminum spun reflector with deep set diffused lens for excellent visual comfort while providing high lumen output. Each reflector comes standard with matte powder white finish, optional snap-in reflectors are available and field changeable.

Tunable Switches: Each luminaire includes two switches on the top of the driver enclosure. Selectable Lumen switch changes the lumen output and wattage. Seletable CCT switch changes the color temperature.

Clearance: "IC" Insulated ceiling housings are direct contact rated. Not to be used in direct contact with spray foam insulation.

Mounting: No housing is required, two tensions steel spring clips accommodate ceiling thickness from $\frac{1}{2}$ to $1-\frac{1}{2}$. New construction can be ordered separately (NQZ-8R-F). An oversize ring (NQZ-80R-MPW) can be used to cover ceiling cut-outs up to 10".

FI FCTRICAL

Input Voltage: 120-277V Lumens / Wattage: Selectable Lumens: 1650lm / 15W, 2200lm / 20W and 2700lm / 25W (*Note: Preset to 25W*) Beam Spread: 91° Wide Flood

Color Temperature: Selectable CCT: 3000K / 3500K / 4000K (Note: Preset to 3000K)

Color Rendering Index: 90+CRI

Operating Temperature: 0°C - 40°C

Lifetime: 72,000 hours @ L70 Dimming: Dimmable down to 10% with 0-10V dimmer

<u>Click Here</u> or check complete dimmer list at www. NoraLighting.com in the "Compatibility" page under "Resources" tab

OPTIONAL ACCESSORIES

NQZ-80R-MPW: 8" Oversize Ring, Matte Powder White NOZ-8R-F: 8" Universal New Construction Frame-In NQZ-81REFLC: 8" Specular Clear Snap-in Reflector Insert NQZ-81REFLD: 8" Clear Diffused Snap-in Reflector Insert NOZ-81REFLHZ: 8" Haze Snap-in Reflector Insert **NEPK-20LEDUNV:** 20W Emergency LED Driver with Remote Test Switch

Emergency: Luminaire is compatible with NEPK-20LEDUNV (ordered separately). Battery operates luminaire at 20W for 90 minute emergency operation with a fully charged battery.

LABELS AND LISTINGS

- cETLus Listed for Wet Locations
- cETLus classified for retrofit installations
- ENERGY STAR certified
- 5-Year Limited Warranty
- FCC compliant
- Certified to the high efficacy requirements of California Title 24 JA8-2022





Project

Catalog No.

Notes

	Performance Data			
15W	20W	25W		
1593lm	2060lm	24221m		
3500K 1664lm 2202lm 2645lm				
1575lm	2012lm	24471m		
	1593lm 1664lm	1593Im 2060Im 1664Im 2202Im		

PRODUCT IMAGES AND DIMENSIONS

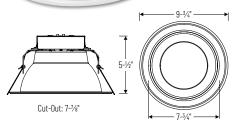




Three position sliding switch 1650lm / 2200lm / 2700lm

Three position sliding switch 3000K / 3500K / 4000K







N0Z2-81TWTW-MPW / N0Z-81REFLC 8" Quartz with Specular Clear Reflector Insert



NOZ2-81TWTW-MPW / NOZ-81REFLD

8" Quartz with Diffused Clear Reflector Insert



NOZ2-81TWTW-MPW / NOZ-81REFLHZ 8" Quartz with Haze Reflector Insert

8" Quartz LED Downlight with Selectable Lumens & Selectable CCT **Optional Accessories** Lumens / Wattage / Color Temperature Aperture Reflector / Flange Finish Description NOZ2-81 = 8" Quartz NOZ-80R-MPW = Oversize Ring, Matte Powder White **TWTW** = 1650lm / 2200lm / 2700lm -MPW = Matte Powder White 3000K / 3500K / 4000K NQZ-8R-F = New Construction Frame-In with Collar NOZ-81REFLC = Specular Clear Snap-in Reflector Insert NQZ-81REFLD = Diffused Clear Snap-in Reflector Insert NQZ-81REFLHZ = Haze Snap-in Reflector Insert **NEPK-20LEDUNV** = 20W Emergency Battery w/Remote Test Switch

Example: NQZ2-81TWTW-MPW = 8" Quartz LED Downlight with Selectable Lumens & Selectable CCT, Matte Powder White



NQZ2-81TWTW-MPW

8" Quartz LED Downlight Accessories

Туре	
Project	
Catalog No.	
Notes	



Oversize Ring

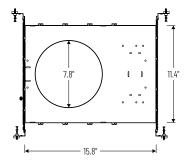
NQZ-80R-MPW Oversize ring covers ceiling cut-outs up to 10"



New Construction Frame-In with Collar

NQZ-8R-F

For new construction pre-wiring and easier layout planning.





Specular Clear Reflector Insert

NQZ-81REFLC

Snap-in reflector is field changeable and fits over 8" Quartz downlight.



Diffused Clear Reflector Insert

NQZ-81REFLD

Snap-in reflector is field changeable and fits over 8" Quartz downlight.



Haze Reflector Insert

NQZ-81REFLHZ

Snap-in reflector is field changeable and fits over 8" Quartz downlight.



20W Emergency Battery with Remote Test Switch

NEPK-20LEDUNV

120-277V 20W emergency battery operates luminaire for 90 minute emergency operation with a fully charged battery. Requires 24 hours to for full charge.



PHOTOMETRICS

8" Quartz LED Downlight with Selectable Lumens & Selectable CCT

Test Information

Test Number: NTR1967R2 Part Number: NQZ2-81TWTW-MPW Beam Spread: 91° Wide Flood Lumens: 2422lm Wattage: 25.5W Efficacy: 95lpw CCT / CRI: 3000K / 90 CRI Spacing Criteria (0°-180°): 1.2 Spacing Criteria (90°-270°): 1.2

Polar Curve	
	Γ
296 70°	
592 50°	-
	-
888	
	L
1184 10° 30°	

	Illuminance at a Distance			
	Distance from Luminaire	FC at Nadir	Beam Diameter	
	10'	11.8fc	20'-5"	
,	12'	8.2fc	24'-6"	
	14'	6fc	28'-5"	
	16'	4.6fc	32'-6"	
	18'	3.7fc	36'-8"	

I	y	pe	

Project

Catalog No.

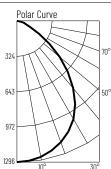
Notes

Zonal Lumei	n Summary		Са
Zone	Lumens	% Luminaire	Ve Ar
0-30	747	30.8	
0-40	1219	50.3	
0-60	2165	89.4	
0-90	2422	100	
90-180	0	0	
0-180	2422	100	

Candela Table			
Vertical Angles	Candela		
0	1184		
5	1178		
15	1127		
25	1026		
35	855		
45	607		

Test Information

Test Number: NTR1968R2 Part Number: NQZ2-81TWTW-MPW Beam Spread: 91° Wide Flood Lumens: 2645lm Wattage: 24.34W Efficacy: 109lpw CCT / CRI: 3500K / 90 CRI Spacing Criteria (0°-180°): 1.2 Spacing Criteria (90°-270°): 1.2



Illuminance at a Distance				
70°	Distance from Luminaire	FC at Nadir	Beam Diameter	
	10'	13fc	20'-4"	
-00	12'	9fc	24'-4"	
50°	14'	6.6fc	28'-5"	
	16'	5.1fc	32'-6"	
	18'	4fc	36'-6"	

Zonal Lumen Summary			
Zone	Lumens	% Luminaire	
0-30	983	37.2	
0-40	1563	59.1	
0-60	2398	90.7	
0-90	2645	100	
90-180	0	0	
0-180	2645	100	

Candela Table			
Vertical Angles	Candela		
0	1296		
5	1288		
15	1233		
25	1122		
35	934		
45	660		

Test Information

Test Number: NTR1969R2 Part Number: NQZ2-81TWTW-MPW Beam Spread: 91° Wide Flood Lumens: 2447lm Wattage: 25.02W Efficacy: 98lpw CCT / CRI: 4000K / 90 CRI Spacing Criteria (0°-180°): 1.2 Spacing Criteria (90°-270°): 1.2

1290	10°	30°
	Polar Curve	
		\rightarrow
299		70
598	HK	50'
897	+	\mathcal{X}
1196	10°	

Illuminance at a Distance

70°	Distance from Luminaire	FC at Nadir	Beam Diameter
	10'	12fc	20'-4"
50°	12'	8.3fc	24'-4"
	14'	6.1fc	28'-5"
	16'	4.7fc	32'-5"
	18'	3.7fc	36'-6"

Zonal Lumen Summary

Zunai Lumen Summary		
Zone	Lumens	% Luminaire
0-30	908	37.1
0-40	1443	59
0-60	2216	90.6
0-90	2447	100
90-180	0	0
0-180	2447	100

Candela Table Vertical Condele

Angles	Candela
0	1196
5	1190
15	1140
25	1038
35	865
45	608

Lumen Output Multipliers Wattage: 15W (0.64), 20W (0.84)

